## Youth unempoyment situation in Lithuania

#### **Statistics**

- Number of survey respondents: 130
- ▶ Male: 52
- Female: 78
- Avarage age: 16,4

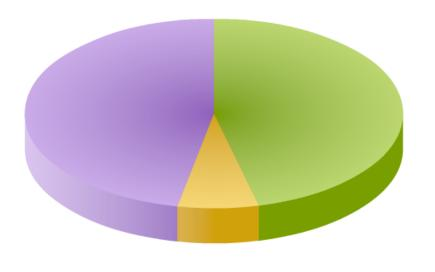


### 1. Who is an unemployed person?

An unemployed person is someone aged 15 to 74 (in Italy, Spain, the United Kingdom, Iceland, Norway: 16 to 74 years); without work during the reference week; available to start work within the next two weeks (or has already found a job to start within the next three months); actively having sought employment at some time during the last four weeks;	60	46.2%
An unemployed person is someone aged 8 years to retirement years;	9	6.9%
Anyone, who does not have a job	61	46.9%



### 1. Who is an unemployed person?



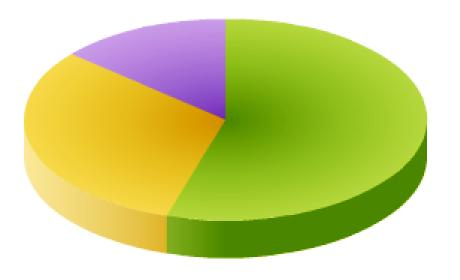
- An unemployed person is someone aged 15 to 74 (in Italy, Spain, the United Kingdom, Iceland, Norway: 16 to 74 years); without work during the reference week; available to start work within the next two weeks (or has already found a job to start within the next three months); actively having sought employment at some time during the last four weeks; (46.2%)
- An unemployed person is someone aged 8 years to retirement years; (6.9%)
- Anyone, who does not have a job (46.9%)

### 2. What is youth unemployment?

Youth unemployment includes people between the ages of 15 and 24, inclusive who are unemployed, do not study and actively search for job;	71	54.6%
Youth who have not got a job	41	31.5%
Youth age of 8 till 30 who have not got a job and who do not study;	18	13.8%



### 2. What is youth unemployment?



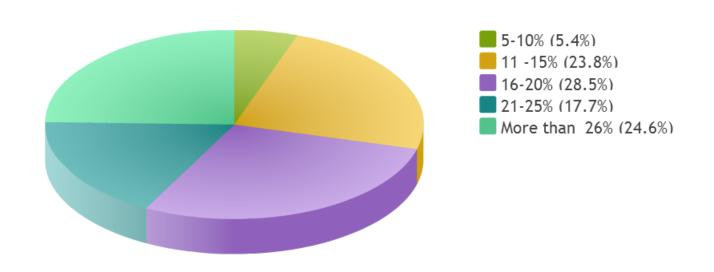
- Youth unemployment includes people between the ages of 15 and 24, inclusive who are unemployed, do not study and actively search for job; (54.7%)
- Youth who have not got a job (31.5%)
- Youth age of 8 till 30 who have not got a job and who do not study; (13.8%)

### 3. What is the % of unemployed youth in Lithuania?

5-10%	7	<b>.4</b> %
11 -15%	31 2:	3.8%
16-20%	37	8.5%
21-25%	23	7.7%
More than 26%	32	4.6%



### 3. What is the % of unemployed youth in Lithuania?



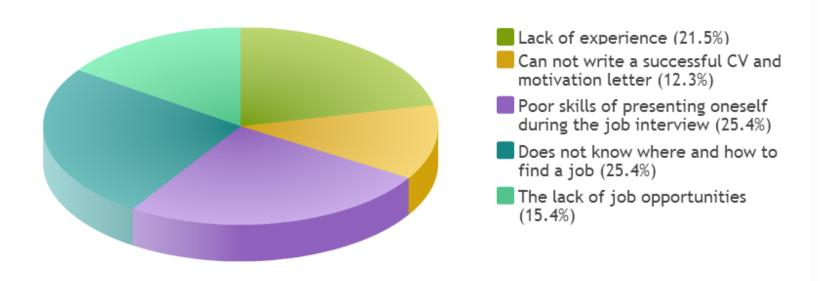


## 4. Why do you think the youth is unemployed?

Lack of experience	28	21.5%
Can not write a successful CV and motivation letter	16	12.3%
Poor skills of presenting oneself during the job interview	33	25.4%
Does not know where and how to find a job	33	25.4%
The lack of job opportunities	20	15. <del>4</del> %



## 4. Why do you think the youth is unemployed?

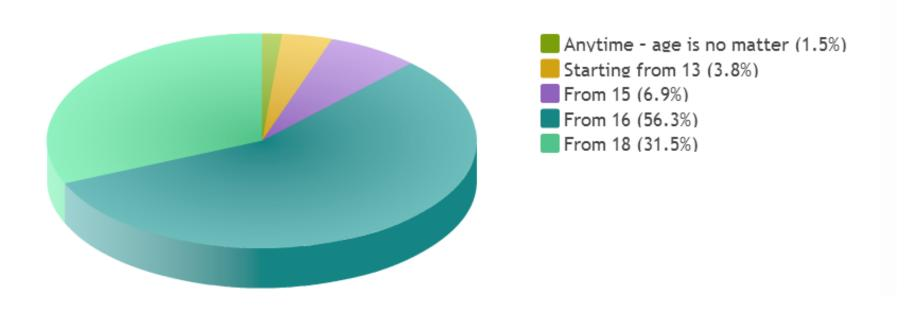


## 5. At what age the youth may apply for a job according to the law of Lithuania?

Anytime - age is no matter	2	1.5%
Starting from 13	5	3.8%
From 15	9	6.9%
From 16	73	56.2%
From 18	41	31.5%



## 5. At what age the youth may apply for a job according to the law of Lithuania?



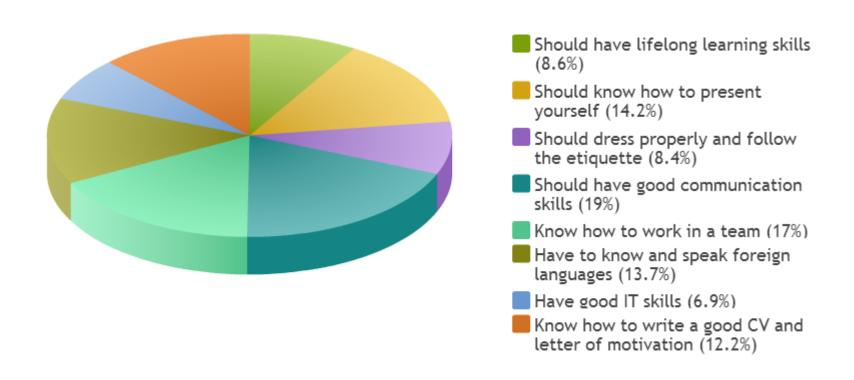


# 6. What knowledge and skills the youth should have to begin independently their working lives? (You may mark more than one answer)

Should have lifelong learning skills	34	8.6%
Should know how to present yourself	56	14.2%
Should dress properly and follow the etiquette	33	8.4%
Should have good communication skills	75	19%
Know how to work in a team	67	17%
Have to know and speak foreign languages	54	13.7%
Have good IT skills	27	6.9%
Know how to write a good CV and letter of motivation	48	12.2%



## 6. What knowledge and skills the youth should have to begin independently their working lives? (You may mark more than one answer)

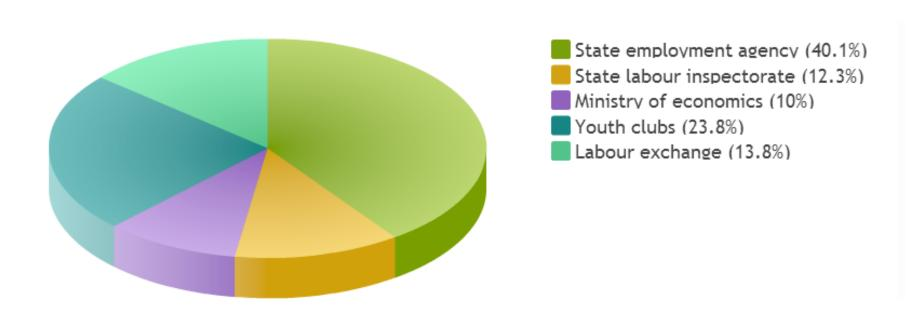


## 7. What institutions in Lithuania are dealing with problems of youth unemployment? Where can you go if you are left with no job?

State employment agency	52	40%
State labour inspectorate	16	12.3%
Ministry of economics	13	10%
Youth clubs	31	23.8%
Labour exchange	18	13.8%



# 7. What institutions in Lithuania are dealing with problems of youth unemployment? Where can you go if you are left with no job?

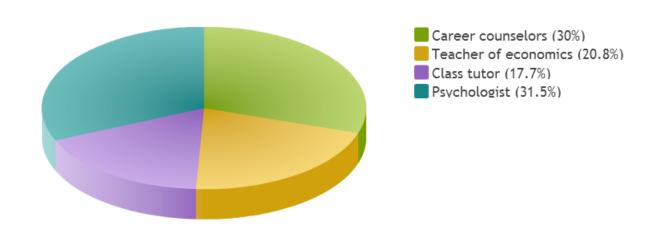


## 8. Does your school provide you with someone who can advise you future career?

Career counselors	39	30%
Teacher of economics	27	20.8%
Class tutor	23	17.7%
Psychologist	41	31.5%



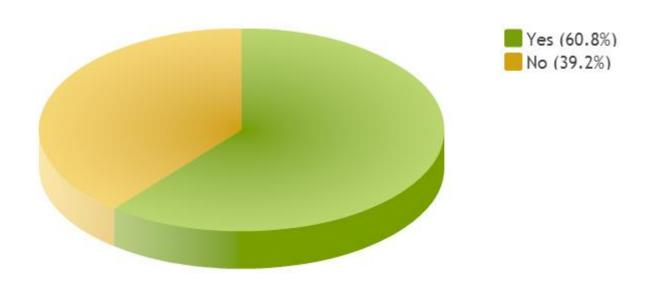
## 8. Does your school provide you with someone who can advise you future career?





### 9. Have you ever worked?

Yes	79 60.8	%
No	51 39.2	%



### 10. What is/was your occupation?

- Shop assistant
- Baby -sitter
- Chasier
- Waiter
- Garderner
- Manager

#### 11. What age did you first start working?

**13 - 16** 



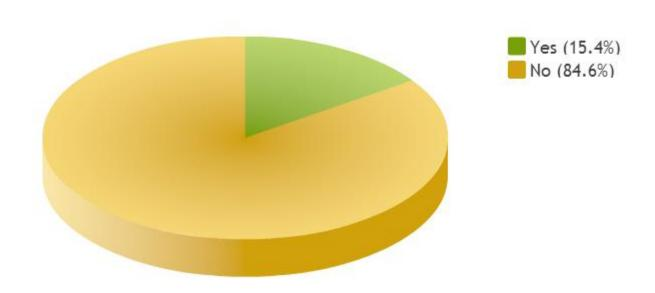
### 12. What is/was your brutto salary? \* brutto is before deduction of tax

From 10 to 15 euro per hour



## 13. Do you have an official contract with your employer?

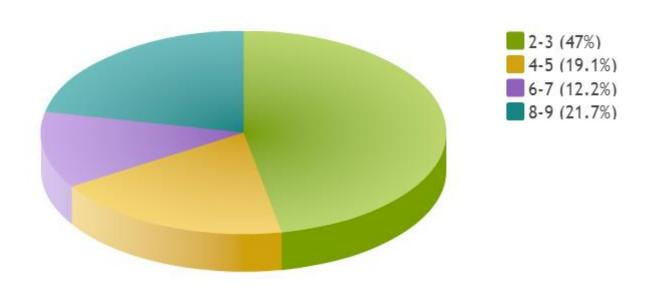
Yes	20	15.4%
No	110	84.6%





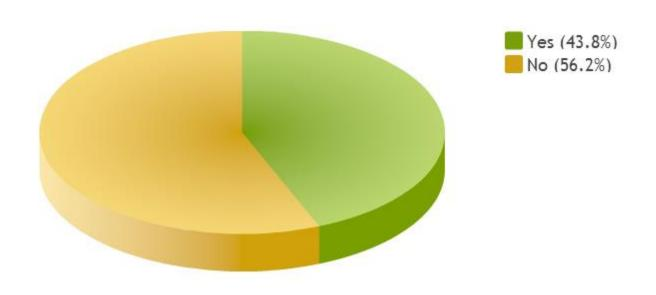
#### 14. How many hours per day do you work?

2-3	54	47%
4-5	22	19.1%
6-7	14	12.2%
8-9	25	21.7%



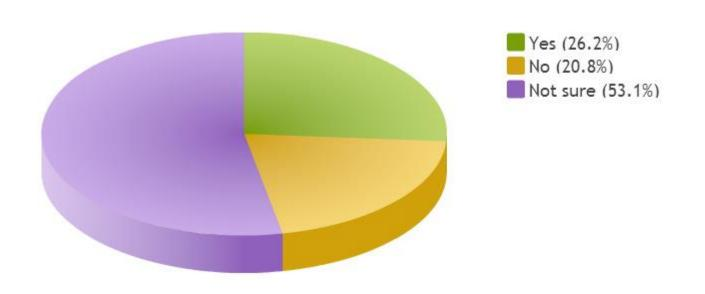
#### 15. Was it difficult for you to find a job?

Yes	57	43.8%
No	73	56.2%



## 16. Can you combine studying with working at the same time?

Yes	34 26.7	2%
No	27 20.8	8%
Not sure	69 53.	1%



### 17. What would you like to know more about a labour market and unemployment?

- Job possibilities in foregn countries
- CV writing
- Good job interview
- Work places in my region
- How to start pension fund
- If the government will reduce taxes for unemplyed youth

